

U.S. Army Research, Development and Engineering Command



TECHNOLOGY DRIVEN. WARFIGHTER FOCUSED.

40mm Proximity Fuze Design Team

US Army RDECOM ARDEC Fuze Division Picatinny Arsenal, NJ

C. Scott Lyon, PE 973-724-3231 Timothy M. Mohan 973-724-5710

Steven E. Stephey 301-394-0768 May 21, 2009

IDIA 53rd Fuze Conference - Orlando





- INTRODUCTION
- Airburst Non-Lethal Munition (ANLM) Project Overview
  - Schedule
  - Participating Organizations
- Operational Parameters
- ANLM Sequence of Operation
- Fuze Design Approach
- M550 S&A Background
- Explosive Train Design
  - Initial
  - Current
- Piston Acutator
- Explosive Train Subassembly Testing & Results
- Other Fuze Subassembly Tests
- SUMMARY QUESTIONS?
- ANLM Demo Functioning Video



# TECHNOLOGY DRIVEN. WARFIGHTER FOCUSED.



XM1158 – 40mm Proximity Fuze – EXPLOSIVE TRAIN ANLM Project Overview



- The XM1112 Airburst Non-Lethal Munitions provides selective non-lethal area denial, crowd dispersion or individual/crowd behavior control capability. The system will provide consistent non-lethal effects & significantly increase range capabilities. Proximity fuze enables airburst delivery of NL payloads throughout operational ranges. It has user settable proximity delay mode for room clearing.
- The Joint Non-Lethal Weapons Directorate (JNLWD) is the executive agent for all NL capabilities within DOD and are the program sponsor. The ANLM is a joint program between the US Army, the lead service, and US Air Force. The US Navy and US Marine Corps have expressed program support.
- The XM1112 ANLM is the Tactical Non-Lethal Munition Increment I Capabilities Development Document material solution that was JROC approved on 14Jul08.
- The XM1112 is presently under PM Soldier Weapons management and executed by US Army, ARDEC. Upon approval of Milestone C the program will be transitioned to PM Close Combat Systems for production.





XM1158 – 40mm Proximity Fuze – EXPLOSIVE TRAIN ANLM Project Overview (cont.)



- Airburst Non-Lethal Munition (ANLM)
  - Type Designation XM1112
    - Fuze Type Designation XM1158

## - Schedule

- Concept Demo July 2006
- Milestone B March 2009
- Fuze Sub-assembly Testing 2008-09
- Integration Testing 2009-2010
- Qualification Testing 2010-2011
- Joint Fuze Safety Board Cert. 2011
- Milestone C September 2011

Participating Organizations JNLWD – Joint Non-Lethal Weapons Directorate
Sponsor
US Army Infantry Center/DCD – Firepower Division Requirements Generation and User Proponent
Air Force Security Forces Center (AFSFC)
User Proponent
PM-Soldier Weapons
RDT&E Management
PM-Close Combat Systems
Production Management
US Army, ARDEC
Munition Lead and Fuze & Projectile Design
NSWC Dahlgren
Payload Technical Lead
ATK Launch Systems
Payload Design Improvements and Integration Support
HECOE
Human Effects Analysis and Support
SAVIT Corp.
Cartridge Design Improvements, Integration, and
Development Hardware Support
Aberdeen Test Center – DTC&AEC / NSWC CRANE
Test & Evaluation
Indiana Ordnance Inc.
Developmental Testing
Kansas State University
Environmental Assessment



# TECHNOLOGY DRIVEN. WARFIGHTER FOCUSED.

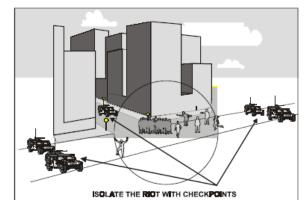


XM1158 – 40mm Proximity Fuze – EXPLOSIVE TRAIN Operational Parameters



- Operational Environment
  - M203 Ballistic environment
    - Compatible with M79, M320
    - 250 ft/s; 63 rps; 15,500 g's
  - Temperature range: -25°F to +140°F
  - Ballistic Equivalent to M433 cartridge
- Operational Requirements
  - Minimum Engagement Range: 35m(T), 15m(O)
  - Shelf Life: 10yr(T), 20yr(O)
  - Engage targets in open terrain & confined spaces
  - Self Destruct/Self Neutralization







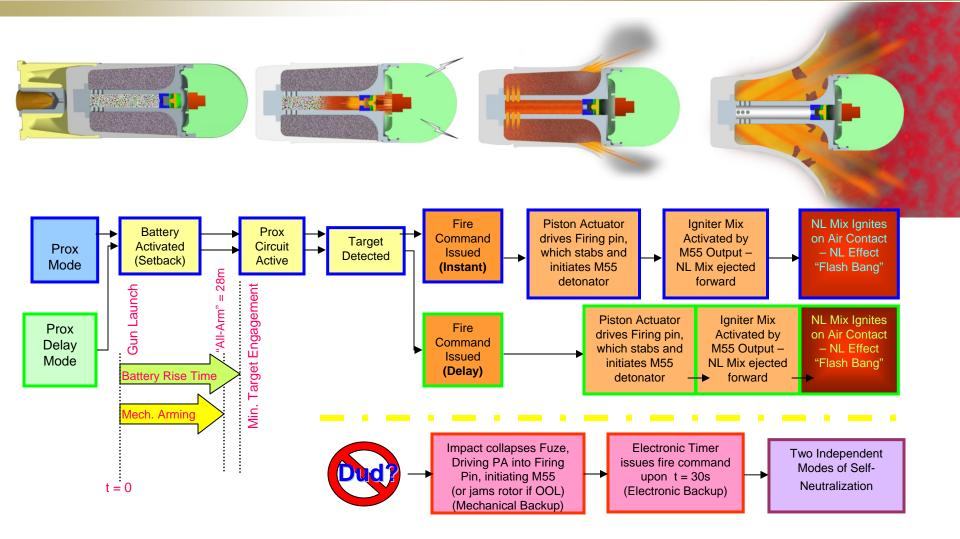


TECHNOLOGY DRIVEN. WARFIGHTER FOCUSED.



XM1158 – 40mm Proximity Fuze – EXPLOSIVE TRAIN ANLM SEQUENCE OF OPERATION







#### TECHNOLOGY DRIVEN. WARFIGHTER FOCUSED.



XM1158 – 40mm Proximity Fuze – EXPLOSIVE TRAIN FUZE DESIGN APPROACH



- Limited Funds Available for Fuze Development
  - Emphasis on leveraging existing technologies from other fuzes
    - Proximity technology for use in Direct-Fire scenario (EX433 & M734A1)
    - Existing mechanical S&A M550
    - Small, fast-activating, reserve-cell battery (EX433)
- Utilizes existing mechanical S&A
  - Inexpensive & Reliable
  - Proven history (>20 million produced)
- Piston Actuator Used to Drive Firing Pin
  - Initiates M55 Stab Detonator in M550 S&A
  - Early design used M100 electric detonator
- Transitioned ARDEC Fuze Design to Savit Corp for design refinements
- Potential use on other 40mm low velocity cartridges





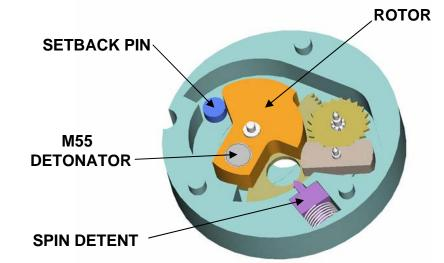
XM1158 – 40mm Proximity Fuze – EXPLOSIVE TRAIN M550 FUZE - Background



# History

- The M550 Fuze was Type-Classified in 1971 for the low velocity (250 ft/sec) M433 High Explosive Dual Purpose application
  - Also used in M918 high velocity Target Practice cartridge
- In Production Over 20 Million fuzes have been produced
- Two independent safety locks (setback pin & one spin detent)
- Excellent safety record





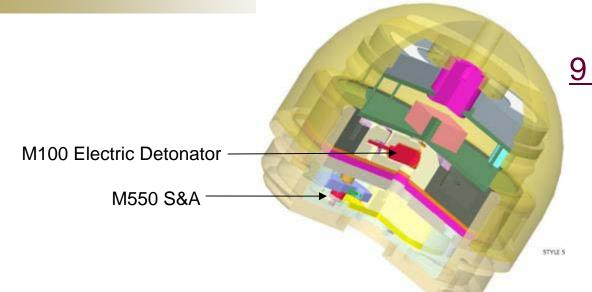


# TECHNOLOGY DRIVEN. WARFIGHTER FOCUSED.



XM1158 – 40mm Proximity Fuze – EXPLOSIVE TRAIN CONCEPT DEMO EXPLOSIVE TRAIN





<u>9 - Month Concept Demo</u> *"Zero-to-Test Hardware" in Nine - Months* 

- Initial design used a M100 electric detonator input into the M55 stab detonator
  - M100 positioned 90° "sideways" above M55
    - Used because electric detonators are available, inexpensive, & reliable
    - Utilized MOFA detonator plug & contact clip assembly
  - M100 did not reliably initiated M55
    - Out of line safety barrier plate between M100 & M55 attenuated M100 output



# TECHNOLOGY DRIVEN. WARFIGHTER FOCUSED.



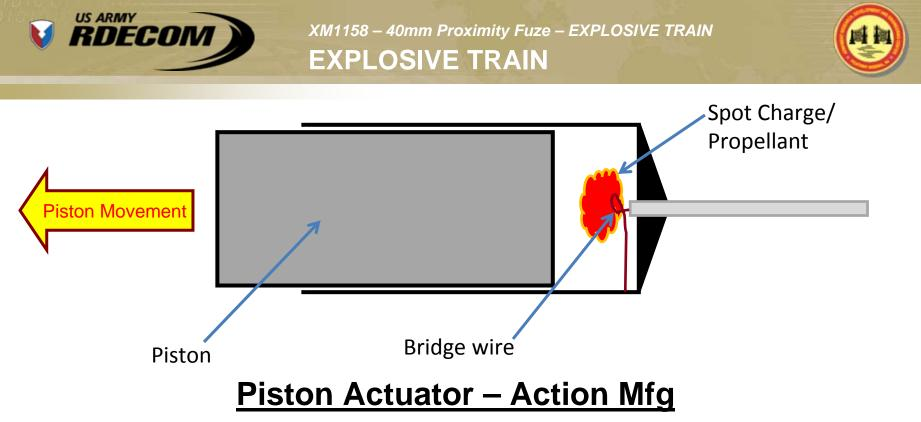
XM1158 – 40mm Proximity Fuze – EXPLOSIVE TRAIN EXPLOSIVE TRAIN



- ARDEC redesigned explosive train to closely duplicate 40mm M550 fuze
  - Duplicated firing pin dimensions
  - Piston actuator pushes firing pin into M55
    - Positioned on centerline
    - Activates on command detonation from proximity circuit
- Design Details
  - Piston Actuator Action Mfg
    - Directly connects to circuit card assembly using pin and socket connection
    - Piston has attached firing pin
    - Used in PD backup mode
  - M550 Safe & Arm Device Amtec Corp.
    - Used on current 40mm HE & practice rounds
    - Contains the two independent MIL-STD-1316 compliant safety locks



# TECHNOLOGY DRIVEN. WARFIGHTER FOCUSED.



- Approximately 50 lbs force & 0.090" displacement
- ~5mg Spot Charge
- Bridgewire Resistance =  $1.5 \pm .5$  ohms
- All Fire Energy = 22 microfarad capacitor at 2.5 volts

= 687.5 erg = .06875 joules

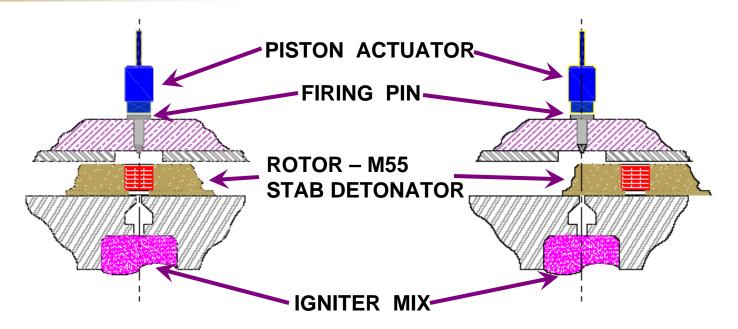
#### Automational Quality Award 2007 Award Recipient

# TECHNOLOGY DRIVEN. WARFIGHTER FOCUSED.



XM1158 – 40mm Proximity Fuze – EXPLOSIVE TRAIN FUZE EXPLOSIVE TRAIN TESTING





- Explosive Train Subassembly Testing
  - Explosive Train Subassembly Tests Successful Jan-May 2009
    - "In-Line" Explosive Component Output MIL-STD-331, Test D4
    - "Out-of-Line" Explosive Component Safety MIL-STD-331, Test D1
    - Progressive Arming Test planned 3Q FY09 MIL-STD-331, Test D8

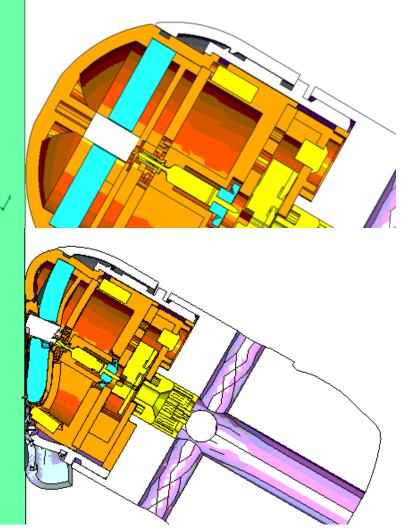
# TECHNOLOGY DRIVEN. WARFIGHTER FOCUSED.



# XM1158 – 40mm Proximity Fuze – EXPLOSIVE TRAIN FUZE EXPLOSIVE TRAIN TESTING



- Explosive Train Subassembly Testing (cont'd)
  - Point Detonation Backup Subassembly Tests
    - Head-on Impact Angle Test– Successful March 2009
    - Angle of Attack Impact Testplanned June 2009
      - Utilizing decision matrix to determine 50% functioning point
      - Use samples at operating temperature extremes





TECHNOLOGY DRIVEN. WARFIGHTER FOCUSED.



XM1158 – 40mm Proximity Fuze – EXPLOSIVE TRAIN FUZE SUBASSEMBLY TESTS



- Non Explosive Train Subassembly Testing
  - Battery Activation Mechanism Subassembly Test
    - Mechanism w/o battery Successful July 2008
      - Drop Test non-activation per MIL-STD-331, Test A4.1
      - Ballistic Test activation M203 Mann Barrel into foam soft catch
    - Actual battery planned June 2009
      - Repeat drop and ballistic tests
  - Mode Select Subassembly Test/ Electronics Survivability Planned July 2009
    - Ballistic Test M203 Mann Barrel into foam soft catch
- Non-Lethal Warhead Testing
  - Fuze explosive train successfully ignited warhead energetic material







- SUMMARY
  - Explosive Train Tested Successfully
  - Created Command Initiated Stab Detonator
    - Maintains current explosive train
    - Utilizes proven mechanical S&A
- SHOW <u>VIDEO</u> ANLM FUNTIONING Concept Demo July 2006



TECHNOLOGY DRIVEN. WARFIGHTER FOCUSED.



XM1158 – 40mm Proximity Fuze – EXPLOSIVE TRAIN END OF PRESENTATION





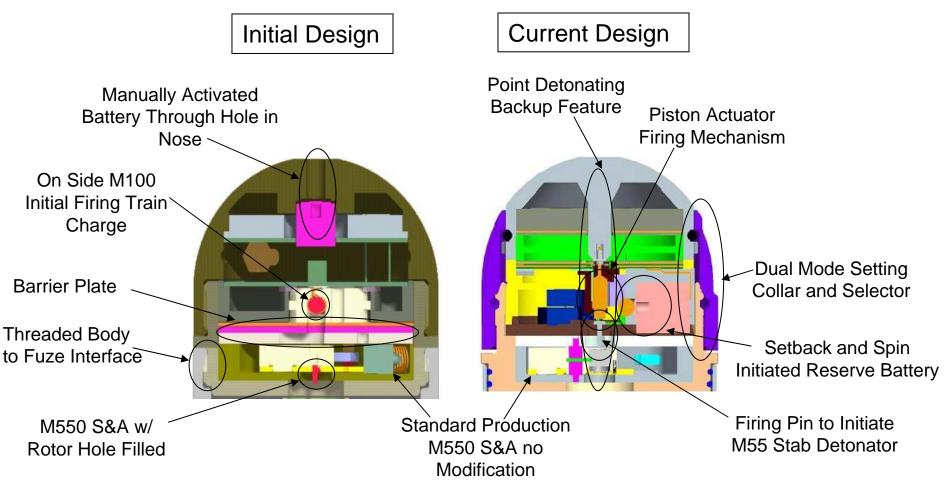


#### TECHNOLOGY DRIVEN. WARFIGHTER FOCUSED.



XM1158 – 40mm Proximity Fuze – EXPLOSIVE TRAIN EXPLOSIVE TRAIN – Initial vs. Current







### TECHNOLOGY DRIVEN. WARFIGHTER FOCUSED.