



Dent Block Acceptance Test Susceptibility

Robert Savoyski Andy Konst

© 2007 Chemring Group plc

The information in this document is the property of Chemring Group plc and may not be copied or communicated to a third party or used for any purpose other than that for which it is supplied without the express written consent of Chemring Group plc.

This information is given in good faith based upon the latest information available to Chemring Group plc, no warranty or representation is given concerning such information, which must not be taken as establishing any contractual or other commitment binding upon Chemring Group plc or any of its subsidiary or associated companies.

02 June 2009

CHEMRING GROUP PLC





Failure to Detect Change

Investigation of a Change in Propagation Reliability for Detonator/Booster Interface after dent testing failed to detect the change



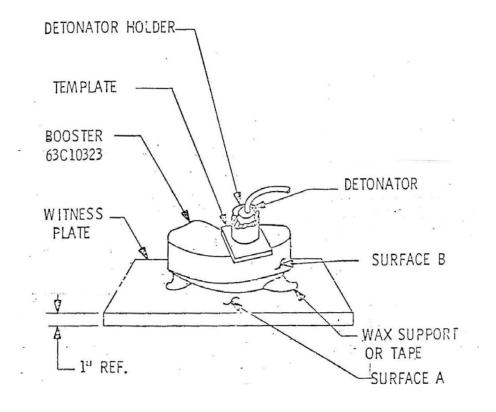








- MK 80 Bomb explosive train
- Simulation for testing
























History of Detonator Design

- Original: Plastic plug, epoxy seal, aluminum cup (AF 62A11810)
- Redesign: Glass header, hermetic solder seal, plated stainless steel cup
- Redesign reliability verified
- Witness block dent criteria confirmed

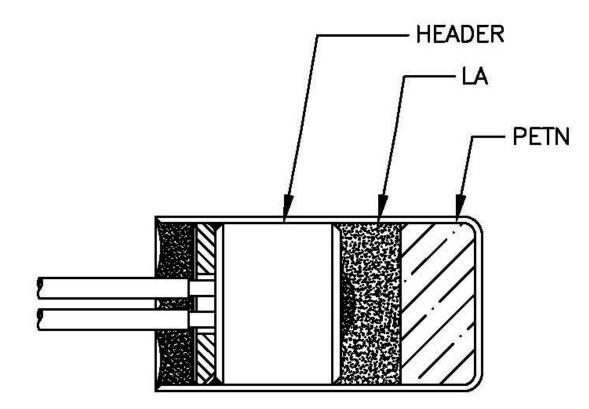








Detonator Construction









Problem

- Failure of Detonator to initiate Booster discovered during periodic interface testing
- Change in reliability of explosive transfer
- Historically: 30% margin on 99.9% reliability at 95% confidence
- Recently: 50% failures
- Detonator witness block testing demonstrated nominal detonator characteristics







Booster Propagation Data

		Booster Func.	Bruceton
Det. Lot	<u>Cup Thk</u>	<u>(Req'd. 5.9 mm)</u>	<u>50% Pt.(mm)</u>
99H001-001	0.0105		10.67
02H001-008	0.0105		11.04
06F003-001	0.0105	5/5	
07K003-005	0.0115	3/14	
08A003-006	0.0115	20/22	







Dent Data

Lot	Avg Dent	Max Dent	Min Dent	<u>Cup Thk</u>
99H001-001	0.020	0.021	0.019	0.0105
02H001-008	0.020	0.021	0.018	0.0105
04L002-002	0.021	0.022	0.020	0.0105
06F003-001	0.020	0.021	0.018	0.0105
07K003-005	0.022	0.025	0.021	0.0115
08A003-006	0.020	0.023	0.018	0.0115







Investigation of Variables

- Booster changes
- Detonator cup changes
- Lead Azide changes
- PETN changes
- Manufacturing process changes
- Test set-up changes









Detonator Construction Variables Testing

	Function Results		
<u>Parameter</u>	<u>8mm</u>	<u>9mm</u>	<u>10mm</u>
0.0115 cup end thk	1F/2S	3F/2S	2F
0.0105 cup end thk	-	4S	1S
Normal PETN qty	1F/2S	3F/5S	1F/1S
Increased PETN qty	-	1S	1F
Normal DLA qty	2S	3F/1S	1F
Increased DLA qty	-	1F/2S	1S
DLA	1F/1S	2F/5S	1F/1S
SPLA	1S	1F/1S	1F







Summation

- Detonator cup end thickness had greatest effect
- Flier plate transfer mechanism likely
- No other strong effects noted
- Another unidentified variable contributed to problem
- Additional increase in reliability desired







Booster Propagation Data

		Bruceton
Det Lot	Variable Tested	<u>50% Pt.(mm)</u>
99H001-001	Std Const	10.67
02H001-008	Std Const	11.04
S001	0.0105" cup thk	8.25
S002	18% inc DLA	8.75
S003	12% inc PETN	9.21
08M004-001	38% inc PETN	9.10







Effort to Increase Margin

Increased LA: improved results Increased PETN quantity: greater effect









Final Conclusions

- Interface common to many explosive trains
- A small change in cup material thickness within drawing requirements had an unexpected change in explosive train performance
- Changes within normal tolerances may result in unexpected results



